Submersible Motor Pumps for Sewage - KRTU





Applications

KRTU pumpsets are used for handling all kinds of waste water in :

Municipal sector

Pumping stations : Untreated domestic sewage Hotels, Subways & : Faeces, mixed liquor, eatables etc.

Airports

Lifting stations : Storm water

Sewage works : Grit trap pumping, raw sludge, (Treatment plants) activated sludge, digested sludge

Industrial sector

Iron & Steel : Raw water, sinter water, cooling

water with solids, scrubber liquor

Cellulose, Paper : Process water

Manufacturer of : Process water with glass wool,

insulation materials Asbestos fibre Mechanical : Cutting oil

engineering

Chemical : All kinds of effluents

Sugar : Sugarcane tails, wash water etc.
Food processing : Transportation of tomatoes etc.
Sea water, : Sandy water, Waste water

Industrial water

: Hydrocarbons (Oil, Gasoline,

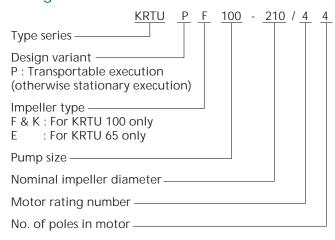
Butane, Methane etc.)

Design

Refinery

KRTU pumps are single stage, submersible centrifugal pumps of closed coupled (monobloc) construction. They are available with three types of impellers - E (single vane) K (non-clog two channel) and F (free flow) for two types of installations, namely transportable and stationary.

Designation



Operating data

Pump sizes : DN 65 and DN 100
Capacity : up to 200 m³/hr
Head : up to 24 m
Motor rating : up to 9.5 kW
Temperature : up to 70°C

Drive

Three phase induction motor for operating voltage of 380 V and 415 V, insulation class F with built-in temperature protection.

Shaft sealing

KRTU 65 : Pump side : Mechanical seal

Motor side : Oil seals

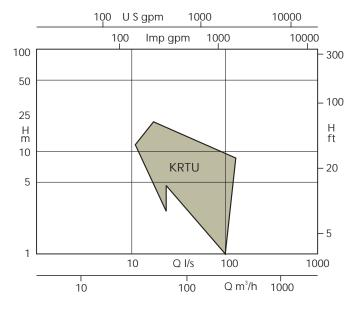
KRTU 100 : Pump side : Mechanical seal

Motor side : Mechanical seal

Bearings

Antifriction ball bearings as per DIN 625, packed with grease for life.

Family curve



Materials

Materials for standard C.I. execution are as under:

Part Name	KRTU 65	KRTU 100
Pump casing	C.I.	C.I.
Impeller	C.I.	C.I.
Shaft	Carbon steel	Carbon steel
Motor casing	C.I.	C.I.
Shaft protection sleeve	-	Stainless steel
Guide rope	Stainless steel	Stainless steel

Lateral cable entry
Your benefit:

Transport and installation damage is avoided.

Resin filled, triple protection cable assembly Your benefit:

No leakage in the motor even in the event of damage to cable or core.

Sealed bearing on both sides, lubricated for life.

Your benefit : No maintenance. Dry, fully submersible perfectly sealed motor with temperature class F & S1 duty.

Your benefit:
High permissible

High permissible switching frequency allowing you to reduce the sump size.

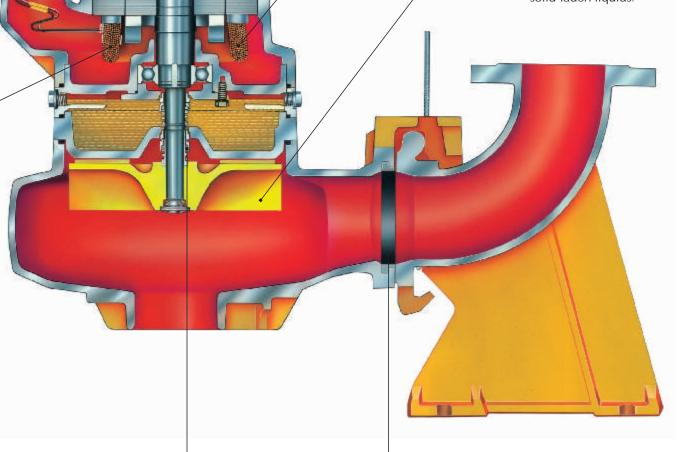
Temperature sensors prevent the motor winding from overheating.
Your benefit:

The motor cannot be damaged by overheating.

Optimum hydraulic selection for sewage and effluent handling.

Your benefit :

Optimum hydraulic performance and efficiency for solid-laden liquids.



Special moisture sensor Your benefit :

Motor winding is protected in the event of accidental water entry.

Two bi-directional mechanical seals in tandom, with silicon carbide faces. Your benefit: Long service live.

Automatic, bolt-free connection, leakage prevented by means of elastic seal. Your benefit :

Simple and operator-friendly allowing easy installation and removal of the pumpset.

The right impeller for the job



Free-flow impeller (F-impeller)

For liquids containing coarse solids and fibrous admixtures such as untreated sewage; also for sludges and liquids with a high gas or air content. Very large free passage up to the nominal diameter of the pump connection; non-clogging and resistant to deposits due to friction, excellent for handling entrained gas.



Closed two or three vane nonclogging impeller (K-impeller)

For pumping solid-laden contaminated liquid not containing any fibrous admixtures liable to bunch or plait.

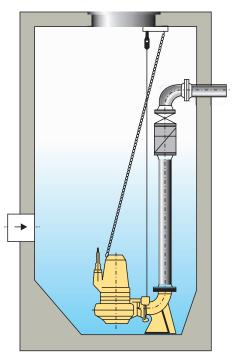
For dirty water, prescreened sewage, activated sludge, treated sewage; for handling fragile products suspended in water.



Single-vane impeller (E-impeller)

For liquids containing coarse solids and admixtures, for untreated sewage and all types of sludge. Very large free passage; nonclogging and resistant to plaiting when handling textile waste and fibrous constituents; for handling fragile products suspended in water.

Installation Options:



A permanent wet-well installation with KSB's own guide wire device (available for all KRTU Sizes)

A transportable wet-well installation with baseplate (available for all KRTU Sizes)

